Commercial Real Estate



### **Location:**

Southeast Quadrant of I-35 & Rock Creek Dr

## **Property Highlights:**

- 2,041 SF Available
- Join Metro Shoe Warehouse & Mercy GoHealth
- Excellent visibility and easy access
- Kohl's Anchored Center
- Across from Embassy Suites
- Close proximity to Max Westheimer Airport
- Surrounding retailers include Kohl's, Dollar Tree, Guitar Center, Ashley Homestore, Academy Sports + Outdoors, DSW, HomeGoods, Michael's, Super Target, Crest, TJ Maxx, Petco, Kirklands, and many more

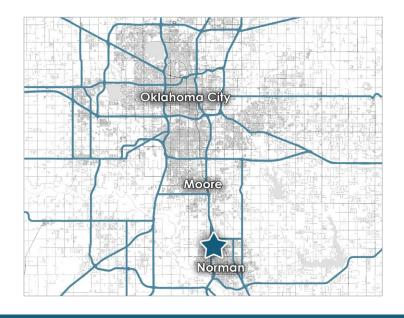
Price: \$35 NNN

#### **Traffic Counts:**

24th Ave: 12,100 VPD | Rock Creek Rd: 5,400 VPD ('22)

Interstate 35: 91,900 VPD (122)

#### 3 Miles **Demographics:** 1 Mile 5 Miles 2023 Population 3,988 50.552 118,845 Avg. HH Income \$98,039 \$86,309 \$77,478 Daytime Population 6,779 61,074 125,625



# For More Information:

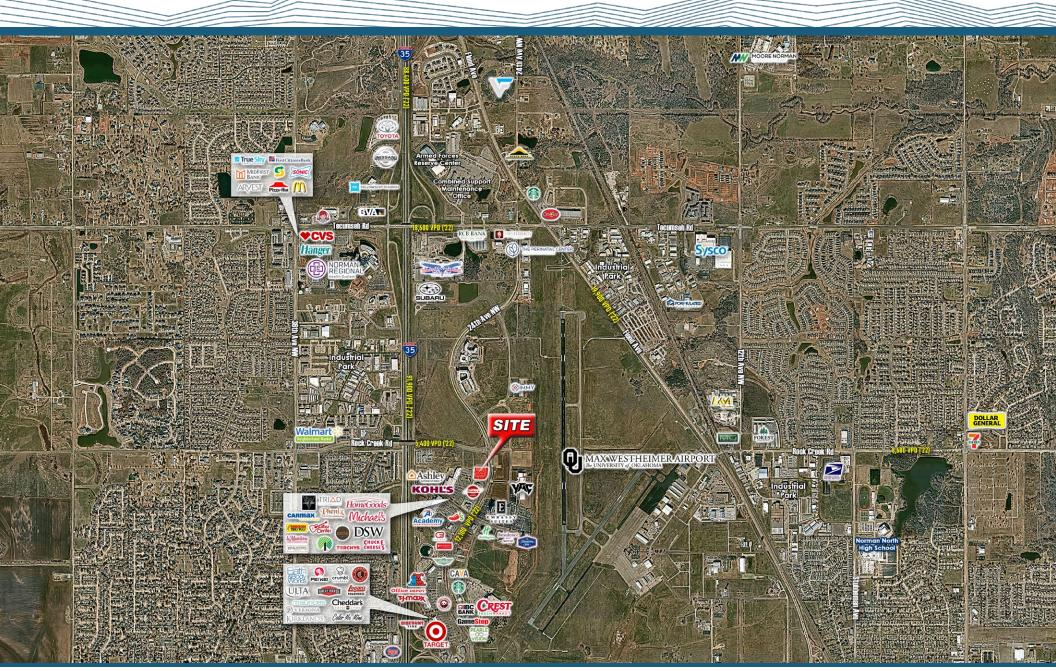
Jake Hinckley

Commercial Real Estate . Rock Creek Rd Rock Creek Rd SITE

For More Information:

**Jake Hinckley** 

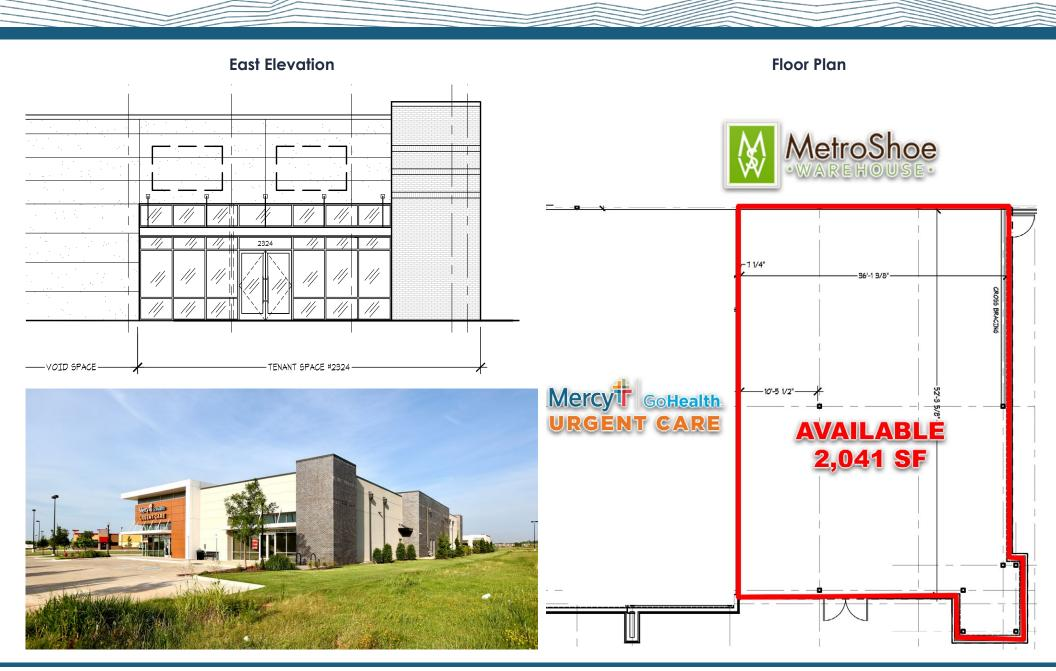
Commercial Real Estate



For More Information:

**Jake Hinckley** 

Commercial Real Estate



For More Information:

Jake Hinckley